Teachers' Handbook of Learning Outcomes



CLASS-II

MATHEMATICS

FORWARD

Samagra Shiksha, Education Department, UT Chandigarh has prepared Teachers' handbook based on leaning Outcomes at Elementary level in Hindi, English, Mathematics, EVS, Science & Social Science.

This Handbook will enable the teachers to ascertain learning skills more accurately in these subjects. While making the document it has been ensured that the learning need of the children with different learning level-pre Basic, Basic, Proficient & Advanced, are being catered & the academic progress of the students can be monitored by Faculty Incharges, Cluster Resource Coordinators & further by Head of the school.

The material in the document can be used as an assessment tool for Elementary classes & to keep a track of achievement of the learning level.

Teachers' handbook will not only help teachers to focus on teaching learning process but also facilitate State functionaries in their role towards ensuring quality education in schools

To make it user-friendly, simple language has been used as far as possible across the document. To help the teacher understand and achieve the learning outcomes as per the curricular expectations.

This document includes list of learning outcomes (with labeling) and progress sheet for monitoring/ tracking of the progress of the students.

Question prepared in this document are only suggestive for teachers. The teacher can modify these tools as per the need.

ABOUT THE DOCUMENT

This question bank might prove an effective tool in the hands of the educators & evaluators. It aims at assisting teachers to assess and improve the performance of the learners.

Some features of the documents are as follows:

- * Proper care has been taken to cover all the learning outcomes.
- * The questions have been framed focusing upon the learner's mathematical thinking, reasoning and hence ability to solve daily life problems.
- * The teacher can make relevant changes in question bank according to the needs of different levels of learners.
- * It provides enrichment material & remedial material for different level of learners.

RESOURCE GROUP

1. Mr. Rakesh Sood	(Principal)	GMSSS Sector 28 D, Chandigarh
2. Ms. Gurpreet Kaur	(TGT Maths)	GMSSS Sector 23, Chandigarh
3. Ms. Abha Kumar	(TGT Maths)	GMSSS Sector 19, Chandigarh
4. Ms. Hemlata	(TGT Maths)	GMSSS Sector 21, Chandigarh
5. Ms. Jyoti Sharma	(TGT Maths)	GMSSS Sector 15, Chandigarh
6. Mr. Kapil Mohan Sood	(TGT Maths)	GHS Sector 53, Chandigarh
7. Ms Navneet	(JBT)	GMSSS, MHC, Manimajra, Chandigarh
8. Mr. Gulshan Kumar	(JBT)	GPS Mauli Complex, Chandigarh
9. Mr. Harish Kumar	(JBT)	GMSSS Sector 28 D, Chandigarh
10. Ms. Neelam Sharma	(CRC)	
11. Mr. Vikram	(CRC)	
12. Ms. Neena Rana	(CRC)	
13. Ms. Renu Singla	(CRC)	

2.1 • works with two digit numbers • reads and writes numerals for numbers up to 99 2.2 • uses place value in writing and comparing two digit • numbers. • forms the greatest and smallest two digit numbers • (with and without repetition of given digits) 2.3 • solves simple daily life problems/ situations based on • addition of two digit numbers 2.4 • solves daily life situations based on subtraction of two • digit numbers 2.5 • represents an amount up to Rs. 100 using 3-4 notes and coins(of different denominations of play money) 2.6 • describes basic 3D and 2D shapes with their observable • chracteristics • identifies basic 3D-shapes such as cuboid, cylinder, • cone and sphere by their names 2.7 • estimates and measures length/distances and capacities of cusing uniform non-standard units like a rod/pencil, cup/ spoets. 2.8 • compares objects as heavier/lighter than using simple balance. 2.9 • distinguishes between straight and curved lines	
uses place value in writing and comparing two digit numbers. forms the greatest and smallest two digit numbers (with and without repetition of given digits) 2.3 solves simple daily life problems/ situations based on addition of two digit numbers 2.4 solves daily life situations based on subtraction of two digit numbers 2.5 represents an amount up to Rs. 100 using 3-4 notes and coins(of different denominations of play money) 2.6 describes basic 3D and 2D shapes with their observable chracteristics identifies basic 3D-shapes such as cuboid, cylinder, cone and sphere by their names 2.7 estimates and measures length/distances and capacities of cusing uniform non-standard units like a rod/pencil, cup/ spotetc. 2.8 compares objects as heavier/lighter than using simple balance. 2.9 distinguishes between straight and curved lines	
 numbers. forms the greatest and smallest two digit numbers (with and without repetition of given digits) solves simple daily life problems/ situations based on addition of two digit numbers solves daily life situations based on subtraction of two digit numbers represents an amount up to Rs. 100 using 3-4 notes and coins(of different denominations of play money) describes basic 3D and 2D shapes with their observable chracteristics identifies basic 3D-shapes such as cuboid, cylinder, cone and sphere by their names estimates and measures length/distances and capacities of cousing uniform non-standard units like a rod/pencil, cup/ spotetc. compares objects as heavier/lighter than using simple balance. distinguishes between straight and curved lines 	
 forms the greatest and smallest two digit numbers (with and without repetition of given digits) solves simple daily life problems/ situations based on addition of two digit numbers solves daily life situations based on subtraction of two digit numbers represents an amount up to Rs. 100 using 3-4 notes and coins(of different denominations of play money) describes basic 3D and 2D shapes with their observable chracteristics identifies basic 3D-shapes such as cuboid, cylinder, cone and sphere by their names estimates and measures length/distances and capacities of cusing uniform non-standard units like a rod/pencil, cup/ spoetc. compares objects as heavier/lighter than using simple balance. distinguishes between straight and curved lines 	
 (with and without repetition of given digits) solves simple daily life problems/ situations based on addition of two digit numbers solves daily life situations based on subtraction of two digit numbers represents an amount up to Rs. 100 using 3-4 notes and coins(of different denominations of play money) describes basic 3D and 2D shapes with their observable chracteristics identifies basic 3D-shapes such as cuboid, cylinder, cone and sphere by their names estimates and measures length/distances and capacities of cousing uniform non-standard units like a rod/pencil, cup/ spotetc. compares objects as heavier/lighter than using simple balance. distinguishes between straight and curved lines 	
2.3 • solves simple daily life problems/ situations based on • addition of two digit numbers 2.4 • solves daily life situations based on subtraction of two • digit numbers 2.5 • represents an amount up to Rs. 100 using 3-4 notes and coins(of different denominations of play money) 2.6 • describes basic 3D and 2D shapes with their observable • chracteristics • identifies basic 3D-shapes such as cuboid, cylinder, • cone and sphere by their names 2.7 • estimates and measures length/distances and capacities of cousing uniform non-standard units like a rod/pencil, cup/ spoetc. 2.8 • compares objects as heavier/lighter than using simple balance. 2.9 • distinguishes between straight and curved lines	
 addition of two digit numbers solves daily life situations based on subtraction of two digit numbers represents an amount up to Rs. 100 using 3-4 notes and coins(of different denominations of play money) describes basic 3D and 2D shapes with their observable chracteristics identifies basic 3D-shapes such as cuboid, cylinder, cone and sphere by their names estimates and measures length/distances and capacities of cusing uniform non-standard units like a rod/pencil, cup/ spoetc. compares objects as heavier/lighter than using simple balance. distinguishes between straight and curved lines 	
2.4 • solves daily life situations based on subtraction of two • digit numbers 2.5 • represents an amount up to Rs. 100 using 3-4 notes and coins(of different denominations of play money) 2.6 • describes basic 3D and 2D shapes with their observable • chracteristics • identifies basic 3D-shapes such as cuboid, cylinder, • cone and sphere by their names 2.7 • estimates and measures length/distances and capacities of cousing uniform non-standard units like a rod/pencil, cup/ spoetic. 2.8 • compares objects as heavier/lighter than using simple balance. 2.9 • distinguishes between straight and curved lines	
 digit numbers represents an amount up to Rs. 100 using 3-4 notes and coins(of different denominations of play money) describes basic 3D and 2D shapes with their observable chracteristics identifies basic 3D-shapes such as cuboid, cylinder, cone and sphere by their names estimates and measures length/distances and capacities of cusing uniform non-standard units like a rod/pencil, cup/ spoetc. compares objects as heavier/lighter than using simple balance. distinguishes between straight and curved lines 	
2.5 • represents an amount up to Rs. 100 using 3-4 notes and coins(of different denominations of play money) 2.6 • describes basic 3D and 2D shapes with their observable • chracteristics • identifies basic 3D-shapes such as cuboid, cylinder, • cone and sphere by their names 2.7 • estimates and measures length/distances and capacities of cousing uniform non-standard units like a rod/pencil, cup/ spoetic. 2.8 • compares objects as heavier/lighter than using simple balance. 2.9 • distinguishes between straight and curved lines	
different denominations of play money) 2.6 • describes basic 3D and 2D shapes with their observable • chracteristics • identifies basic 3D-shapes such as cuboid, cylinder, • cone and sphere by their names 2.7 • estimates and measures length/distances and capacities of compares and units like a rod/pencil, cup/sporetc. 2.8 • compares objects as heavier/lighter than using simple balance. 2.9 • distinguishes between straight and curved lines	
 describes basic 3D and 2D shapes with their observable chracteristics identifies basic 3D-shapes such as cuboid, cylinder, cone and sphere by their names estimates and measures length/distances and capacities of cusing uniform non-standard units like a rod/pencil, cup/ spoetc. compares objects as heavier/lighter than using simple balance. distinguishes between straight and curved lines 	same/
 chracteristics identifies basic 3D-shapes such as cuboid, cylinder, cone and sphere by their names estimates and measures length/distances and capacities of cousing uniform non-standard units like a rod/pencil, cup/ spot etc. compares objects as heavier/lighter than using simple balance. distinguishes between straight and curved lines 	
 identifies basic 3D-shapes such as cuboid, cylinder, cone and sphere by their names estimates and measures length/distances and capacities of cusing uniform non-standard units like a rod/pencil, cup/ spoetc. compares objects as heavier/lighter than using simple balance. distinguishes between straight and curved lines 	
 cone and sphere by their names estimates and measures length/distances and capacities of compares objects as heavier/lighter than using simple balance. compares objects as heavier/lighter than using simple balance. distinguishes between straight and curved lines 	
 estimates and measures length/distances and capacities of cousing uniform non-standard units like a rod/pencil, cup/ spot etc. compares objects as heavier/lighter than using simple balance. distinguishes between straight and curved lines 	
using uniform non-standard units like a rod/pencil, cup/ spoe etc. 2.8 • compares objects as heavier/lighter than using simple balance. 2.9 • distinguishes between straight and curved lines	
 etc. 2.8 • compares objects as heavier/lighter than using simple balance. 2.9 • distinguishes between straight and curved lines 	ontainers
 2.8 • compares objects as heavier/lighter than using simple balance. 2.9 • distinguishes between straight and curved lines 	n/bucket
2.9 • distinguishes between straight and curved lines	
 draws/ represents straight lines in various orientations 	
• (vertical, horizontal, slant)	
• draws inference based on the data collected such as	
 the number of vehicles used in Samir's house is more 	
• than that in Angelina's.	
sequences the events occurring according to their duration in terms	ms of
hours/days; for example, Does a child remain in school for a long	ger
period than at home?	
2.11 identifies the days of the week	
2.12 . identifies months of the year	

MATHS LEARNING OUTCOMES ACHIEVEMENT SHEET (CLASS 2)

School:-

Class:-

Class Teacher:-

Mat	hs Learning		Basic	Num	eracv	•		Exp	erime	ental A	Activit	ies	
	comes	2.1	2.2	2.3	2.4	2.5	2.6	2.7	2.8	2.9	2.10	2.11	2.12
S. No.	Students' Name		Comparison upto 99	Simple + (2 Digit)	Simple - (2 Digit)	Money Concept	tion of 2D,3D	Measurement	Heavy & Light Concept	Lines & curves	Simple data interpretation	Days of the week	Months in a year
		66-0	Comp	Simpl	Simpl	Mone	Recogni Shapes	Simpl	Heavy	Lines {	Simple	Days c	Month

QUESTION BANK BASED ON LEARNING OUTCOMES MATHEMATICS CLASS 2

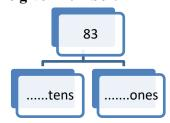
LEARNING OUTCOME 2.1:

80

	• Works	with two	o digit nu	ımbers.			
	·		es nume		<u>o 99.</u>		
1.	Count the do	ots and writ	e the numb	er.			
				• •			
	• •	• •	• •	• •	•		
	• •	• •	• •	• •	• •	=	
	• •	• •	• •	• •	• •		
	• •	• •	• •	• •			
2.	Count and w	rite the nu	mber				
	• •	• •	• •				
	• •	• •	• •				
	• •	• •				=	
	• •	• •					
	• •	• •					
2	TT 7 •4 41		e				
3.	Write the nu	mber name	e tor :				
	a. 82						
	b. 43						
4.	Write the nu	meral for:					
	Sixty	nine					
5	Write the nu	meral for					
٥.	Eighty						
	Light.	y Tour					
6.	Write the nu	meral for:					
	Twen	ty five					
_	***	0.					
7.	What comes	after:					
	43						
8.	What comes	before :					

LEARNING OUTCOME 2.2:

- Uses place value in writing and comparing two digit numbers.
- Forms greatest and smallest two digit numbers.
- 1. Write 'Tens' and 'Ones' for the given number.



2. Write the number-

3. Match the correct pairs:



4. Write 'tens' and 'ones' for:

76 _____

32

Circle	the lar	ger nu	mber.		
	28	or	47		
Tick th	ne grea	itest nu	mber.		
	35,	43,	34,	67,	19
Write	the gre	eatest 2	-digit n	umber	using the digits 3 and 8.
Write	the sm	allest 2	-digit n	umber	using the digits 6 and 4.
	Tick tl	Tick the great 35, Write the great	28 or Tick the greatest nu 35, 43, Write the greatest 2	Write the greatest 2-digit n	28 or 47

LEARNING OUTCOME 2.3:

of two digit numbers. 1. Sudha buys 18 marbles on Monday and 39 marbles on Tuesday. How many marbles does she have in all? 2. Ravi buys 32 bananas on Tuesday and 45 bananas on Wednesday. How many bananas did he buy in total? 3. A gardener plants 56 saplings in Chandigarh and 37 saplings in Mohali. How many saplings did he plant in total?

• Solve simple daily life problems/ situations based on addition

4.	A pilot goes on 39 flights in January and 28 flights in February. How many flights did he fly in all ?
5.	25 boys and 44 girls of a class went for a picnic. Find the total number of students who went for the picnic ?
5.	

LEARNING OUTCOME 2.4:

• Solve simple daily life problems/ situations based on subtraction of two digit numbers.

1.	Shiva brought 60 pens from the market and distributed 38 to his students in the class. How many pens are now left with him ?
2.	Raghu's father gave him Rs. 80. He spends Rs. 43 and puts the remaining amount in his piggy bank. How much money did he put in piggy bank?
3.	Malti bought eggs from a shop for Rs. 48. She gives a 100 rupee note to the shopkeeper. How much money will the shopkeeper return to Malti?


4.	Out of a class of 68 students, 47 passed in a Maths test. How many students failed in the test ?
_	
5.	Shweta had a weight of 92kg in July 2018. She lost 13kg weight in August by joining a gym. What will be her weight after August 2018?
5.	

LEARNING OUTCOME 2.5:

	Represents the	e amount of Rs.	100 using 5-4	notes and coins	
1.	How many not	tes of Rs. 10 will	make Rs. 10	0 ?	
2.		ns of Rs. 5 will n	nake Rs. 60 ?		
3.	If Daisy has 18 money does sh		nd 14 coins o	of Rs. 2, how much	1
4.	•		· ·	coins of Rs. 2 shous. 50 with him ?	ıld
			• • • • • • • • • • • • • • • • • •		
5.	How many not represent Rs. 1	tes of each denor 100.	nination will	you use to	
5.	represent Rs. 1			you use to Amount	
5.	represent Rs. 1	100. Number of N	otes		
5.	represent Rs. 1 Denomination ₹ 10	100. Number of N	otes		
5.	represent Rs. 1 Denomination	100. Number of N X	otes =		

LEARNING OUTCOME 2.6:

- <u>Describes basic 3-D and 2-D shapes with their observable characteristics.</u>
- 1. Identify the given shape.



2. Identify the shape given on the right.



- 3. Which of these objects looks like a sphere?
 - i.



ii



iii.



5.	Which	of these	objects	looks	like a	a cone?
----	-------	----------	---------	-------	--------	---------





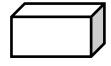
iii.







6. Match the figures with their names.







Cylinder



Cone



Cuboid

LEARNING OUTCOME 2.7:

- Estimates and measures length / distances and capacities of containers.
- 1. Which glass will hold more milk?





В

2. Tick the smallest vessel.







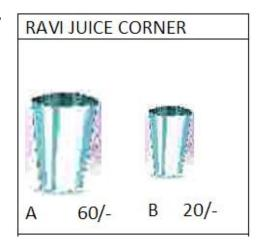
3. What is more in quantity?

A pinch of salt or A table spoon of sugar

4. Why does glass A of juice cost more?

Because it has more _____.

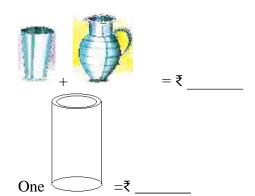
- a. Capacity
- b. Colours

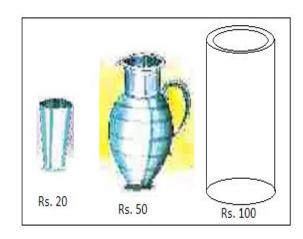


5. Complete:

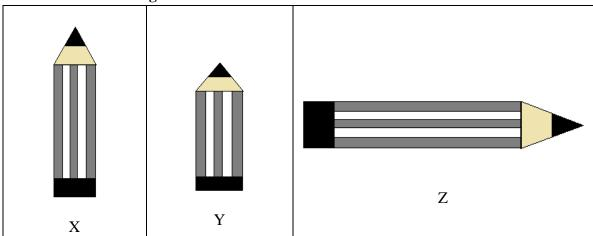








6. Which one is the longest? Tick it.



7. Tick the smallest.

8. Which thread is the longest?



9. Which cities are farthest from each other?

- i.) A and B
- ii.) P and Q
- iii.) X and Y

10. How much sugar do you add to one glass of milk?

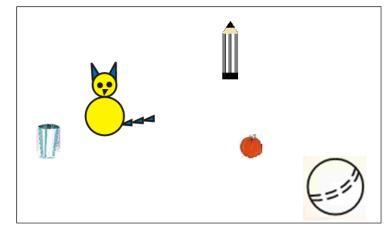
_____Spoonful.

11. How much salt will your mother add to 1 kg Bhindi?

- a. Half tablespoon.
- b. Three tablespoons.
- c. Two tablespoons.

12. Which object is farthest from the cat?

- a. glass
- b. pencil
- c. apple
- d. ball



LEARNING OUTCOME 2.8:

- Compares objects as heavier/ lighter than using simple balance.
- 1. Tick the heavier object.





2. Tick the lighter object.





3. Which of these is heaviest?







4. Tick the lightest picture.



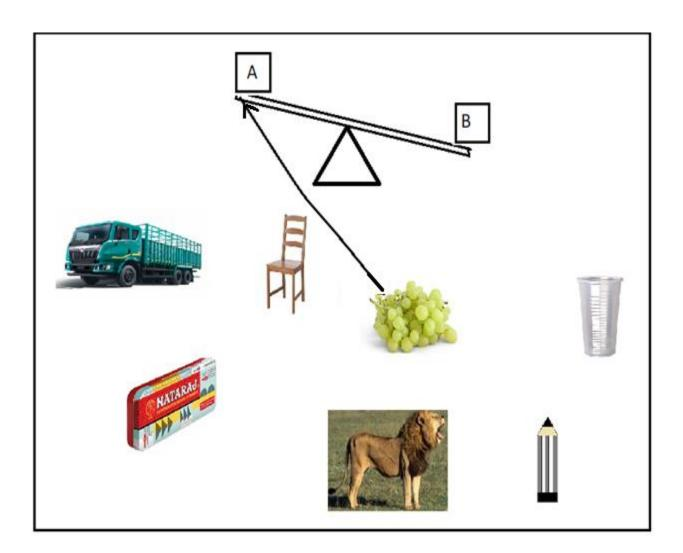




5. Tick the objects that you can lift.



6. Draw lines to match the heavier objects to point B and light objects to point A. Compare them with 1 kg weight.



7. What is the weight of your bag to day? Can you guess?

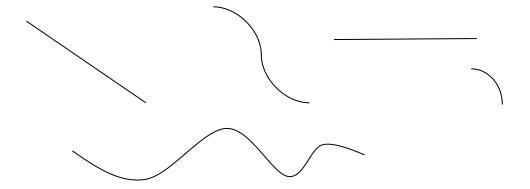
_____ kg.

LEARNING OUTCOME 2.9:

- <u>Distinguish between straight and curved lines</u>
- <u>Draws/ represents straight lines in various orientations</u> <u>(vertical, horizontal, slant)</u>

1.	Draw three straight lines in the box.

2. Tick the curved lines.



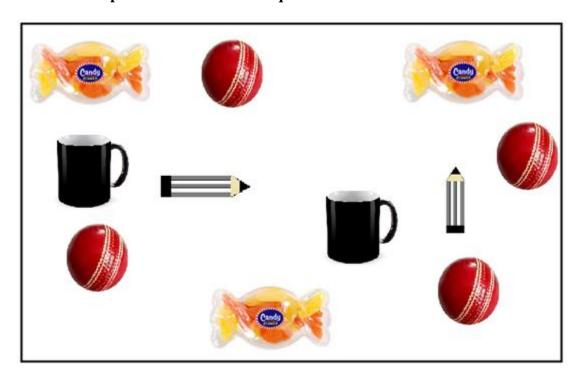
3.	Draw a horizontal straight line.
4.	Draw a vertical straight line.
5.	Draw two slanting lines.

LEARNING OUTCOME 2.10:

- Draws inferences based on the data collected such as number.
- Sequences the events occurring according to their duration....

Section A

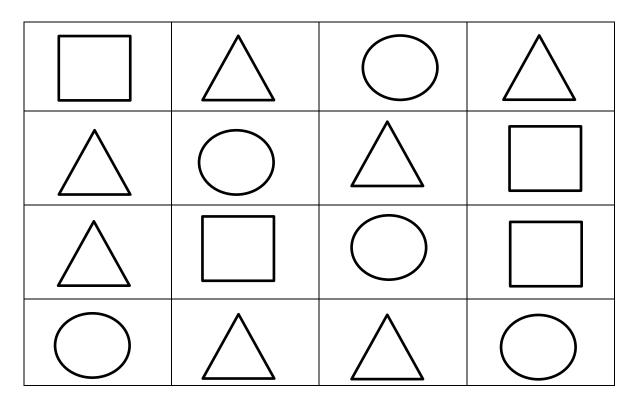
1. Look at the picture and Answer the questions.



- a. How many mugs are there?
- b. How many balls are there?
- c. How many candies are there?
- d. Which object is least in number?
- e. The number of mugs is equal to the number of _____.

Section B

2. Count and write:



- a. Number of squares = _____
- b. Number of triangles = _____
- c. Number of circles =
- d. The number of ______ is the least.
- e. The number of circles is more than the number of ______.
- f. The number of _____ is less than the number of triangles.

Section C

Choose the correct option:

- 3. If you are having breakfast, what time of the day will be it be?
 - a. Morning
 - b. Afternoon
 - c. Evening
 - d. Night
- 4. At what time will you have lunch break in school?
 - a. Between 11 am and 12 noon
 - b. Between 6 am and 7 am
 - c. Between 8 pm and 9 pm
 - d. Between 2pm and 3pm
- 5. What activities will you take more time to do?
 - a. Brushing your teeth
 - b. Sleeping
 - c. Playing football
- 6. What activity will take the least time?
 - a. Having lunch
 - b. Sharpening a pencil
 - c. Playing carom
- 7. Shyam takes 10 minutes to reach school on his cycle, 30 minutes to learn his work, 15 minutes for lunch and 25 minutes for playing.
 - a. What activity does he complete in least time?
 - b. What activity takes maximum time?
- 8. With whom do you spend most part of the day?
 - a. With parents/ family.
 - b. With classmates.
 - c. With teachers.

9.

Name of students	Time taken to complete homework
Raghav	2 hours
Pranshu	I hour 30 minutes
Sapna	Half an hour
Ashmita	1 hour
Pankhuri	1 hour30 minutes

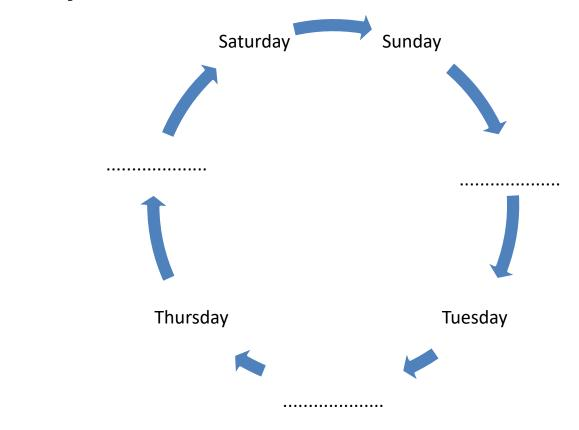
:	a.	Who takes maximum time to complete his / her homework?				
1	b.	Who spends least time to	complete his / her homewo	rk?		
•	с.	Who takes more time than				
•	d.	Who takes less time than				
•	e .	Which two students take o	equal time to complete the	ir he	omework?	
10. Do you spend more time in studying or playing?						
11. Where does your mother spend most of her time?						
a. in fr	ont	of tv b. ii	the kitchen	c.	in the park	

LEARNING OUTCOME 2.11 & 2.12:

• Identifies the days of the week and months of the year.

1.	Write your birth date.
	Day / Month / Year
2.	If your birthday is on Monday this year, which day will come after 4 days?
3.	Which day will come next to Thursday?
4.	What day comes 2 days before Wednesday?
5.	If Monday is the first day of the week; what will be the fourth day?
6.	Which month of the year has least number of days?
7.	How many days are there in the month of August?
8.	Which month comes next to October?
9.	Which is the seventh month of the year?

10. Complete:



11. Write some festivals that you celebrate in these months:

a. January

b.	April	-	
c.	December	_	